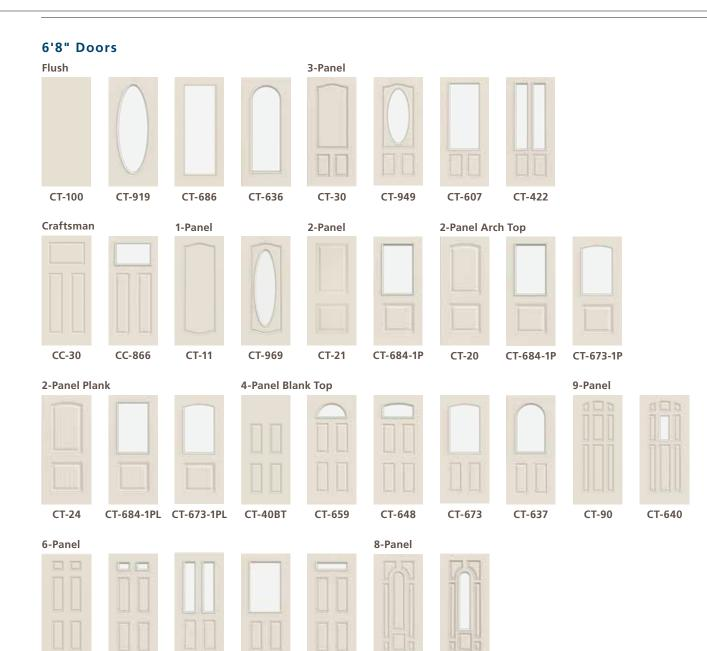
## STANDARD GLASS INSERT CUTOUTS



The JELD-WEN website is your ultimate resource for learning about our reliable windows and doors. It has all the product information and design advice you need. Visit us at **jeld-wen.com** today.

# THE JELD-WEN PROMISE

JELD-WEN products can create lasting value for your home. We are so confident that you will be pleased with our Steel Exterior Doors, that each one carries our industry-leading warranty. Here are just some of the highlights of our warranty...

#### The Exterior Door Limited Warranty Includes:

- » 10-year coverage against defects in material and workmanship on steel door slabs
- » AuraLast<sup>®</sup> pine door frames: protects against wood rot for as long as you own and occupy your home

JELD-WEN manufactures and sells both individual door slabs and complete door systems. This warranty does not cover parts or components not sold by JELD-WEN.

NOTE: The above information is a summary of key provisions of the JELD-WEN Interior and Exterior Door Slab and System Limited Warranty effective May 1, 2012. For a complete copy of the current warranty, see your sales associate or refer to **www.jeld-wen.com**.

#### 8'0" Doors

CT-60

CT-680



CT-692

CT-684

CT-662

CT-80

CT-632

\*Contours, FiniShield and Gladiator Sunburst and Camber Top designs have different top rail dimensions. See specifications at www.jeld-wen.com



©2014, 2010 JELD-WEN, inc.; Door designs and this publication are owned by JELD-WEN, inc. and are protected under the U.S. Copyright Act and other intellectual property laws. All trademarks, service marks, logos and the like (whether registered or unregistered) are owned or controlled by JELD-WEN, inc. or others. Unauthorized use or duplication of JELD-WEN intellectual property is prohibited. JELD-WEN reserves the right to change product specifications without notice. Please check our website, jeld-wen.com, for current information.

10-599 03/14 (HPS 2M)





**Exterior Doors Steel Door Features** Contours<sup>™</sup> | Gladiator<sup>®</sup> | FiniShield<sup>®</sup>

## **EXTERIOR STEEL DOORS**

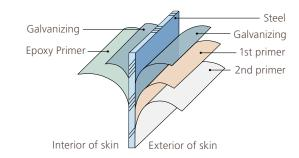


### Every JELD-WEN<sup>®</sup> Steel exterior door is durable and economical.

It is by no coincidence that every JELD-WEN<sup>®</sup> Steel door comes with a 10-year limited warranty. This is a line of doors built to deliver on strength and durability, from our utility-grade Gladiator<sup>®</sup> to our premium-grade Contours<sup>™</sup>.

They include wood stiles and rails with mitered top corners to prevent water absorption. Galvanized exterior door facings are factory-primed with neutral, low-sheen, baked-on enamel primer for easy finishing

Consider how well these doors are constructed.



## Steel Door Sticking Profiles



★ Beaded Sticking (CT)



Tiered Sticking (CT)





Our fire-rated steel doors are made to meet or exceed local fire rating building codes for both residential and light ommercial use. For true fire protection, these doors must be used with certified frames and hardware. Fire rated loors available in Contours<sup>™</sup> steel only.

Craftsman Sticking

(CC)

YEAR

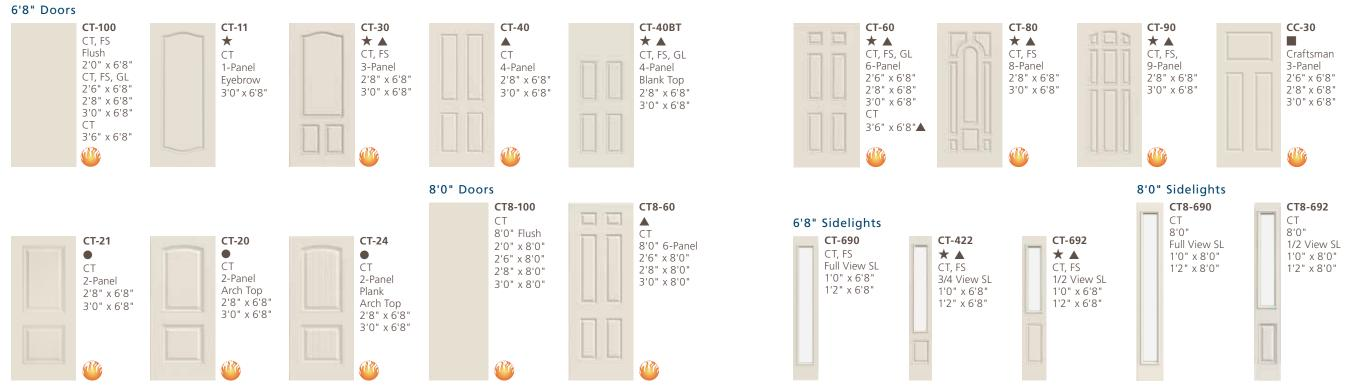
▲ Ovolo Sticking

(CT, GL, FS)



Visit www.jeld-wen.com for complete warranty oformation

CT = Contours Beaded or Ovolo FS = FiniShield Ovolo GL = Gladiator Ovolo CC = Craftsman






## Contours<sup>™</sup> Designs (CT & CC Series)

These premium doors feature a tough, galvanized steel skin that features our exclusive high-definition beaded sticking panel profile and other panel profiles in selected designs.

They're available with an optional steel edge that delivers added security and a fire rating of up to 90 minutes.





• 1-3/4" Door

• Optional steel edge

# **DOOR DESIGNS**

# **DURABLE & ECONOMICAL**

Standard sizes shown. Contact JELD-WEN for 2'10" widths, 7'0" heights and other styles

3. Energy efficient core

(CT & CC Series)

resists corrosion

4. Two coats of neutral, low-sheen, baked-on primer for easier finishing

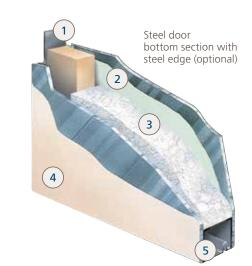
1. Heavy-gauge continuous roll-formed steel edge

5. Steel bottom rail for strength

Steel Edge Construction

meets 90-minute fire ratings

2. Epoxy primer on the back of the steel



## Gladiator<sup>®</sup> Designs (GL Series)

Standard utility grade steel doors



## • 1-3/4" Door • 12" lock block • Cream color



## FiniShield<sup>®</sup> Designs (FS Series)

Durable steel skins covered with a seven-mil layer of oak-textured vinyl.



FiniShield Ovolo Profile

• 1-3/4" Door

• 12" lock block • Steel skin with 7-mil white woodgrain textured vinyl

## Wood Edge Construction (CT, CC, GL & FS Series)

- 1. Laminated veneer lumber (LVL) stiles and top rail for sturdy construction that resists warping and buckling
- 2. Two coats of neutral, low-sheen, baked-on enamel primer for easier finishing
- 3. Energy efficient core
- 4. Epoxy primer on the back of the steel skin prevents corrosion
- 5. Steel bottom rail for strength

